

# PRODUCT FAMILY DATASHEET LENA

# LENA

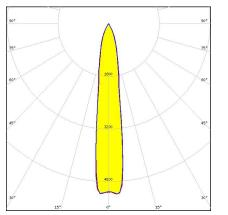
Ø111 mm LEDiL System Reflectors compatible with various sublenses and sockets and up to 35 mm LES size COBs

111 mm in diameter and 86 mm high LENA comes with an easy twist and lock latching mechanism and shares the same mounting base with LENINA. LENA-WAS with asymmetric light distribution pattern allows the fixture to be flush mounted without tilting it. Optional clear or diffuser lenses and easy to fasten. LENA sockets are also available. Compatible with 3rd party connectors from Ideal, Stucchi and Bender+Wirth.



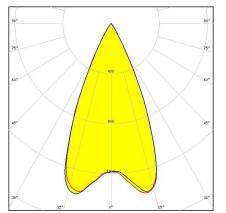
## **PRODUCTS:**

# C11979\_LENA-S



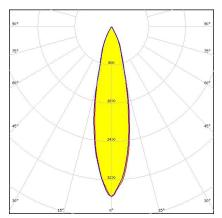
#### Dimensions: 111.0 mm x 111.0 mm Height: 80.00 mm ~11° spot beam

#### C11980\_LENA-W



Dimensions: 111.0 mm x 111.0 mm Height: 80.00 mm ~45° wide beam

## C12154\_LENA-M



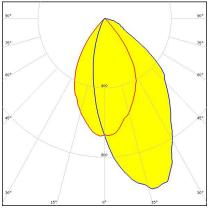
Dimensions: 111.0 mm x 111.0 mm Height: 80.00 mm ~20° medium beam



# PRODUCT FAMILY DATASHEET LENA

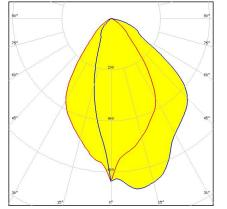
### **PRODUCTS:**

#### C12948\_LENA-WAS



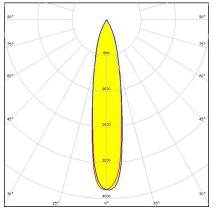
Dimensions: 111.0 mm x 111.0 mm Height: 37.00 mm Asymmetric beam for wall-washing

## C13101\_LENA-X-WAS



Dimensions: 111.0 mm x 111.0 mm Height: 32.60 mm White version with asymmetric beam for wall-washing

### C13117\_LENA-SS



Dimensions: 111.0 mm x 111.0 mm Height: 80.00 mm ~18° smooth spot beam

# CN14469\_LENA-SS-DL

Dimensions: 111.0 mm x 111.0 mm Height: 88.55 mm ~12° smooth spot beam. Assembly with diffusing sublens.



# PRODUCT FAMILY DATASHEET LENA

#### **GENERAL INFORMATION:**

NOTE: The typical beam angle will be changed by different color, chip size and chip position tolerance. The typical total beam angle is the full angle measured where the luminous intensity is half of the peak value.

#### **MATERIALS:**

As part of our continuous research and improvement processes, and to ensure the best possible quality and availability of our products, LEDiL reserves the right to change material grades without notice.

### PRODUCT DATA USER AGREEMENT AND DISCLAIMER:

The measured data in the provided downloadable LEDiL Product Datasheets and Mechanical 2D-Drawings is rounded and provided as reference for planning. LEDiL Oy's optical specifications have been verified by conducting performance testing of the products in accordance with the company's quality system. The reported data are averaged results of multiple measurements with typical variation. LEDiL Oy reserves the right to without prior notification make changes and improvements to its products.

LEDiL Oy assumes neither warranty, nor guarantee nor any other liability of any kind for the contents and correctness of the provided data. The provided data has been generated with highest diligence but the provided data may in reality not represent the complete possible variation range of all intrinsic parameters. Therefore, in certain cases a deviation from the provided data could occur.

LEDiL Oy reserves the right to undertake technical changes of its products without further notification which could lead to changes in the provided data. LEDiL Oy assumes no liability of any kind for the possible deviation from any provided data or any other damage resulting from the usage of the provided data.

The user agrees to this disclaimer and user agreement with the download or usage of the provided files.

#### **LEDiL Oy**

Joensuunkatu 13 FI-24240 SALO Finland

#### LEDiL Inc.

228 West Page Street Suite D Sycamore IL 60178 USA

#### Local sales and technical support www.ledil.com/ where\_to\_buy

Shipping locations Salo, Finland Hong Kong, China

Distribution Partners www.ledil.com/ where\_to\_buy