

Contact insert - HC-BB10-I-CT-F - 1584703

Please be informed that the data shown in this PDF Document is generated from our Online Catalog. Please find the complete data in the user's documentation. Our General Terms of Use for Downloads are valid (http://phoenixcontact.com/download)

HEAVYCON socket insert, series: BB10, 10-pos., crimp connection, with plastic coding profile, can be coded



Product Features

For fast coding with plastic profile (Order No. 1410916, type CP-HC-S)

☑

Key commercial data

Packing unit	1 pc
Custom tariff number	85366990
Country of origin	China

Technical data

General

Connection method	Crimp connection
Pollution degree	3
Surge voltage category	
Number of positions	10+PE
Insertion/withdrawal cycles	≥ 500
Туре	B6
Connection in acc. with standard	IEC / EN
Conductor cross section	0.5 mm ² 4 mm ²
Connection cross section AWG	20 12
Stripping length of the individual wire	7.5 mm
Assembly instructions	- Housing heights of $h \geq 72 \mbox{ mm}$ are recommended when there is a high number of wires.
Connection	Connectors may only be inserted when there is no load/the power is switched off. Contact release by means of CK2,5-EWZ (Order No. 1662722)

Ambient conditions



Contact insert - HC-BB10-I-CT-F - 1584703

Technical data

Ambient conditions

-40 °C 125 °C (including heating up of contacts)	
Material data	
V0	
Copper alloy	
Ag (alternatively Au)	
PC	

Electrical characteristics

Rated voltage (III/3)	500 V
Rated surge voltage	6 kV
Rated current	16 A

Classifications

eCl@ss

eCl@ss 4.0	272607xx
eCl@ss 4.1	27260701
eCl@ss 5.0	27143424
eCl@ss 5.1	27143424
eCl@ss 6.0	27143424
eCl@ss 7.0	27440209
eCl@ss 8.0	27440205

ETIM

ETIM 4.0	EC000438
ETIM 5.0	EC000438

UNSPSC

UNSPSC 6.01	30211923
UNSPSC 7.0901	39121522
UNSPSC 11	39121522
UNSPSC 12.01	39121522
UNSPSC 13.2	39121522

Approvals

Approvals



٦

Contact insert - HC-BB10-I-CT-F - 1584703

Approvals

Approvals

UL Recognized / EAC / CSA

Ex Approvals

Approvals submitted

Approval details

mm²/AWG/kcmil	12
Nominal current IN	20 A
Nominal voltage UN	600 V

EAC

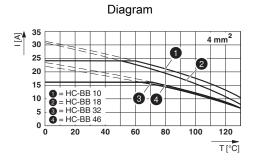
Γ

CSA 🕃	
mm²/AWG/kcmil	12
Nominal current IN	18 A
Nominal voltage UN	600 V

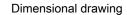
Drawings

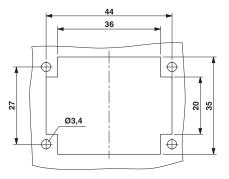


Contact insert - HC-BB10-I-CT-F - 1584703



Derating diagram (conductor cross section: 4.0 mm²)

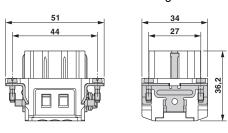




Mounting cutout when used without housing

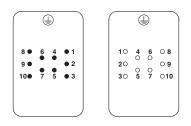
Phoenix Contact 2015 © - all rights reserved http://www.phoenixcontact.com

Dimensional drawing



Female insert

Schematic diagram



Connector pin assignment: Left pin - right socket