

Please be informed that the data shown in this PDF Document is generated from our Online Catalog. Please find the complete data in the user's documentation. Our General Terms of Use for Downloads are valid (http://phoenixcontact.com/download)



Sensor/Actuator cable, 4-position, PVC, Black RAL 9005, Plug straight M8, on Socket straight M8, Cable length: 3 m

Product Features

 $\overline{\mathbf{v}}$



Key commercial data

Packing unit	1 pc
Custom tariff number	85444290
Country of origin	Germany

Technical data

Dimensions

Length of cable	3 m
-----------------	-----

Ambient conditions

Ambient temperature (operation)	-25 °C 90 °C (Plug / socket)
Degree of protection	IP65
	IP67
	IP68

General

Rated current at 40°C	4 A
Rated voltage	30 V
Number of positions	4
Contact resistance	$\leq 5~\text{m}\Omega$
Insulation resistance	$\geq 100 \text{ M}\Omega$
Coding	A - standard



Technical data

General

Standards/regulations	M8 connector IEC 61076-2-104
Status display	No
Protective circuit/component	Unwired
Surge voltage category	II
Pollution degree	3
Insertion/withdrawal cycles	≥ 100

Material

Inflammability class according to UL 94	НВ
Contact material	CuSn
Contact surface material	Ni/Au
Contact carrier material	TPU GF
Material of grip body	TPU, hardly inflammable, self-extinguishing
Material, knurls	Zinc die-cast, nickel-plated
Sealing material	NBR

Cable

Cable type	PVC black
Cable type (abbreviation)	PVC
Cable abbreviation	LiYY
Conductor cross section	4x 0.25 mm² (signal line)
AWG signal line	24
Conductor structure signal line	14x 0.15 mm
Core diameter including insulation	1.17 mm ±0.05 mm
Thickness, insulation	≥ 0.23 mm (Core insulation)
	≥ 0.76 mm (Outer cable sheath)
Wire colors	brown, white, blue, black
Overall twist	4 wires, twisted
External sheath, color	Black RAL 9005
External cable diameter D	4.4 mm ±0.15 mm
Cable weight	33 kg/km
Outer sheath, material	PVC
Material conductor insulation	PVC
Conductor material	Bare Cu litz wires
Insulation resistance	\geq 100 M Ω *km (at 20 °C)
Conductor resistance	max. 79 Ω/km (at 20 °C)
Nominal voltage, cable	≤ 300 V
Test voltage, cable	≥ 3000 V



Technical data

_		
\sim	I_ I	_
ıa	n	0

Cable		
Flame resistance	As per UL-Style 2464	
Classifications		
eCl@ss		
eCl@ss 5.1	27061801	
eCl@ss 6.0	27061801	
ETIM		
ETIM 5.0	EC001855	
Approvals		
Approvals		
Approvals		
UL Listed / cUL Listed / cULus Listed		
Ex Approvals		
LX Approvais		
Approvals submitted		
Approval details		
UL Listed (II)		
Nominal current IN	4 A	
Nominal voltage UN	125 V	

cUL Listed **	
Nominal current IN	4 A



Approvals

Nominal voltage UN	125 V

Drawings

Schematic diagram



Schematic diagram



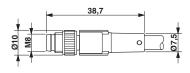
Pin assignment M8 plug, 4-pos., view male side

Cable cross section



Pin assignment M8 socket, 4-pos., view female side

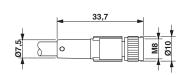
Dimensional drawing




PVC black [PVC]

M8 x 1 male plug, straight version

Dimensional drawing



Circuit diagram



Socket M8 x 1, straight

Contact assignment of M8 plugs/sockets