
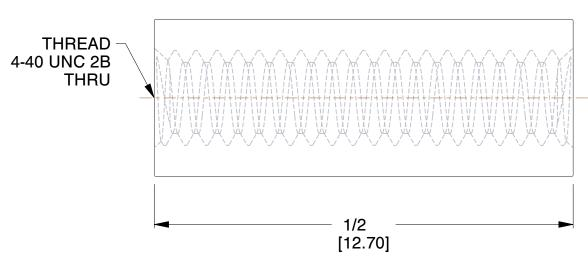
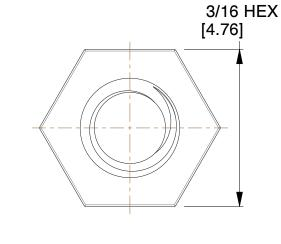
REV	CHANGE	DATE	DRN	СНК
	Drawn	01/31/16	SJ	Т







NOTES:

- 1. Material: Aluminium 2. Finish: Clear Iridite
- 3. ASME Y14.5M 2009
- 4. All Drawing Dimensions are in Inches [mm]5. Unless otherwise specified; Edge Breaks, Radii or Countersinks 0.005-0.015



95 Silvermine Rd., Seymour CT 06483 Tel: 203-888-2133, Fax: 203-888-9860

This Drawing is the Property of RAF. It contains confidential, proprietary information that is RAF property. Do not disclose to or duplicate for others except as authorized by RAF.

TOLERANCES ALL DIMENSIONS ARE INCHES (UNLESS OTHERWISE SPECIFIED) (UNLESS OF HEARWISE SPECIFIED)

METALLIC

LENGTHS </=: 6 INCHES ± 0.005

LENGTH >: 6 INCHES ± 0.010

DIAMETERS: ± 0.005

NON-METALLIC

LENGTH: ±0.010

DIAMETERS: ± 0.010

INTERNAL THREADS: MINIMUM THREAD DEPTH

2057-440-AL

COMPONENT

3/16 HEX FEMALE STANDOFFS

STANDOFFS				
	SCALE			

7.00 SHEET

1 of 1